

Global EV Connect

buyev.net

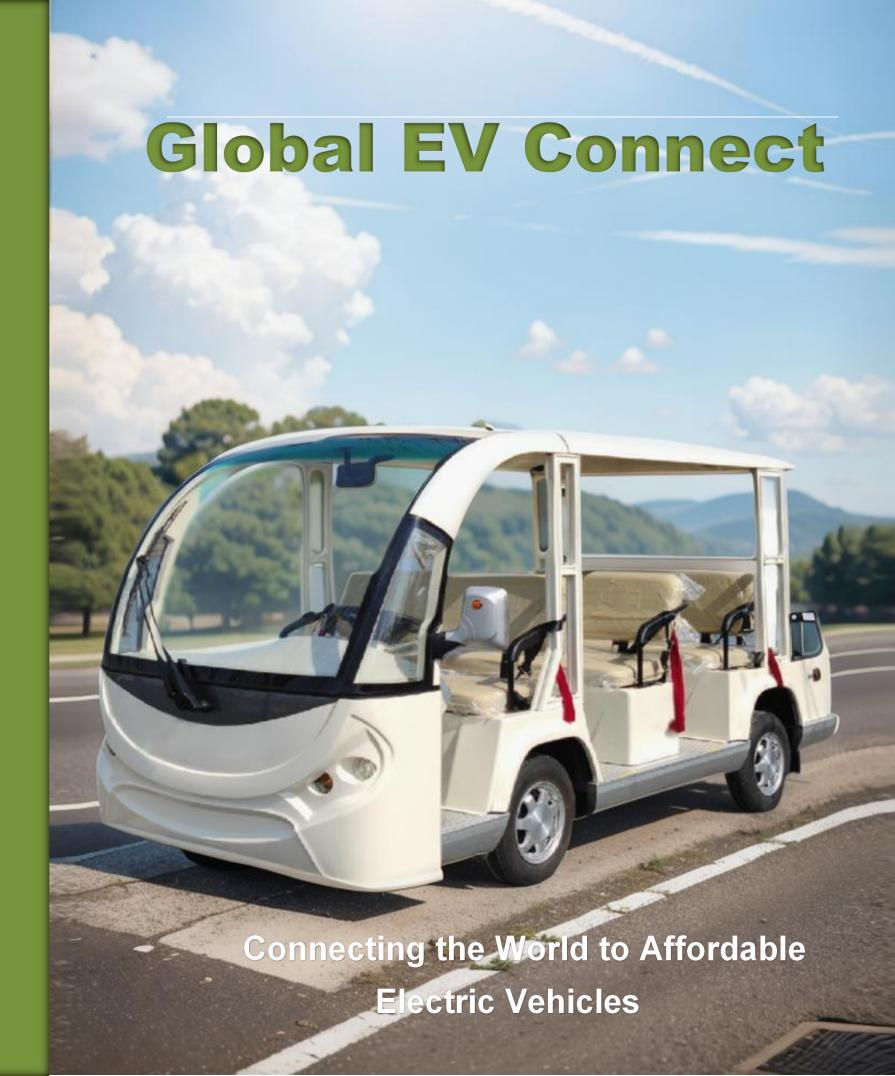
Tel: (949) 329 - 8924

Email: www.globalevconnect.com

Address: 24002 Via Fabricante Mission

Viejo, CA 92691





CONTENTS



Global EV Connect

Golf Cart

AW2028KSZ 4 Person	 01
AW2021KSZ 4 Person	 02
AW2021BKSZ 4 Person	 03

Shuttle Buses

AW6083K 8 Person	 04
AW6143K 14 Person	 05
AW6088K 8 Person	 06
AW6158K 14 Person	 07




GOLF CART

2+2 seats

Color options









AW2028KSZ -- Golf Cart Parameter Configuration

Technical Paramrtrrs

Overall Dimension	105*46*70 Inches
 Passengers Capcity 	4
Max. Speed	25Mph
 Average. Traveling Range 	40 Miles
Weight	1146Pound
Wheels&Tires	205/50-10 4PR

Electric System

Battery	6 x 8V setup
Motor	5KW PMSM motor
Battery Type	Lithium iron phosphate battery

Standard Equipment

• Lighting system and horn, Reversing alarm, Digital meter, Single-stage rack and pinion steering system, automatic rocker compensating function, Mechanical brake, Stepless speed change, Front and rear plate spring + cylinder hydraulic shock absorber, Rear axle two stage deceleration, motor direct driving.



GOLF CART

2+2 seats

Color options









AW2021KSZ -- Golf Cart Parameter Configuration

Technical Paramrtrrs

Overall Dimension	105*46*70 Inches
 Passengers Capcity 	4
Max. Speed	25Mph
Average. Traveling Range	40 Miles
Weight	1146Pound
Wheels&Tires	205/50-10 4PR

Electric System

Battery	6 x 8V setup
Motor	5KW PMSM motor
Battery Type	Lithium iron phosphate battery

Standard Equipment


• Lighting system and horn, Reversing alarm, Digital meter, Single-stage rack and pinion steering system, automatic rocker compensating function, Mechanical brake, Stepless speed change, Front and rear plate spring + cylinder hydraulic shock absorber, Rear axle two stage deceleration, motor direct driving.



GOLF CART

2+2 seats

Color options









AW2021BKSZ -- Golf Cart Parameter Configuration

Technical Paramrtrrs

Overall Dimension	105*46*70 Inches
 Passengers Capcity 	4
Max. Speed	25Mph
Average. Traveling Range	40 Miles
Weight	1146Pound
Wheels&Tires	205/50-10 4PR

Electric System

Battery	6 x 8V setup
Motor	5KW PMSM motor
Battery Type	Lithium iron phosphate battery

Standard Equipment

• Lighting system and horn, Reversing alarm, Digital meter, 10"touchscreen, bluetooth, Speaker, Reverse camera, Single-stage rack and pinion steering system, automatic rocker compensating function, 4-wheel hydraulic brake, front disc brake, rear drum brake, Stepless speed change, Front independent suspension, rear axle + leaf spring, Rear axle two stage deceleration, motor direct driving.



8 seats

Color options







AW6083K -- Shuttle Buses Parameter Configuration

Technical Paramrtrrs

Overall Dimension	1614*604*815 Inches
 Passengers Capcity 	8
Max. Speed	19Mph
 Average. Traveling Range 	50 Miles
Weight	2227Pound
Wheels&Tires	155R12 8PR

Electric System

Battery	6 x 8V setup
Motor	7.5KW
Battery Type	Maintenance free battery

Standard Equipment

Lighting system and horn, Audio System, Reversing alarm, Four wheel hydraulic drum brake+hand parking brake, Automatic drive system (stepless speed change), Independent suspension, Integral rear axle, coil spring non-independent suspension, hydraulic shock absorber tube.



14 seats

Color options







AW6143K -- Shuttle Buses Parameter Configuration

Technical Paramrtrrs

 Overall Dimension 	2008*604*815 Inches
 Passengers Capcity 	14
Max. Speed	19Mph
Average. Traveling Range	60 Miles
Weight	2469Pound
Wheels&Tires	155R12 8PR

Electric System

Battery	12 x 6V setup
Motor	7.5KW
Battery Type	Maintenance free battery

Standard Equipment

Lighting system and horn, Audio System, Reversing alarm, Four wheel hydraulic drum brake+hand parking brake, Brake booster, Automatic drive system (stepless speed change), Independent suspension, Integral rear axle, coil spring non-independent suspension, hydraulic shock absorber tube.



8 seats

Color options







AW6088K -- Shuttle Buses Parameter Configuration

Technical Paramrtrrs

 Overall Dimension 	1614*604*815 Inches
 Passengers Capcity 	8
Max. Speed	19Mph
Average. Traveling Range	50 Miles
Weight	2227Pound
Wheels&Tires	155R12 8PR

Electric System

Battery	6 x 8V setup
Motor	7.5KW
Battery Type	Maintenance free battery

Standard Equipment

Lighting system and horn, Audio System, Reversing alarm, Four wheel hydraulic drum brake+hand parking brake, Automatic drive system (stepless speed change), Independent suspension, Integral rear axle, coil spring non-independent suspension, hydraulic shock absorber tube.



14 seats

Color options







AW6158K -- Shuttle Buses Parameter Configuration

Technical Paramrtrrs

 Overall Dimension 	2008*604*815 Inches
 Passengers Capcity 	14
Max. Speed	19Mph
Average. Traveling Range	60 Miles
Weight	2469Pound
Wheels&Tires	155R12 8PR

Electric System

Battery	12 x 6V setup
Motor	7.5KW
Battery Type	Maintenance free battery

Standard Equipment

Lighting system and horn, Audio System, Reversing alarm, Four wheel hydraulic drum brake+hand parking brake, Brake booster, Automatic drive system (stepless speed change), Independent suspension, Integral rear axle, coil spring non-independent suspension, hydraulic shock absorber tube.

